
ENGL 353 EDITING

Welcome

Grammar Police?



© Mark Parisi, Permission required for use.



□ 1. Revision

Often called "global editing" because it examines the document in its entirety. Revision examines the document's subject, purpose, audience, and context of use.

2.Substantive editing


Pays attention to the context, organization, and design of the document.

- □ 3. Copyediting
- This is revising a document for clarity and consistency at the sentence and paragraph levels

4. Proofreading – reviewing a document to find any grammar, spelling, and mechanical mistakes.

Four Levels of Editing: What level does the Pointy-Haired

Boss Need?



How to Proofread – old school

1. Print out the text to be edited. (Maybe increase line spacing if possible.)

2. Plan to review the document three times:

a. Just read it without a pen in your hand.

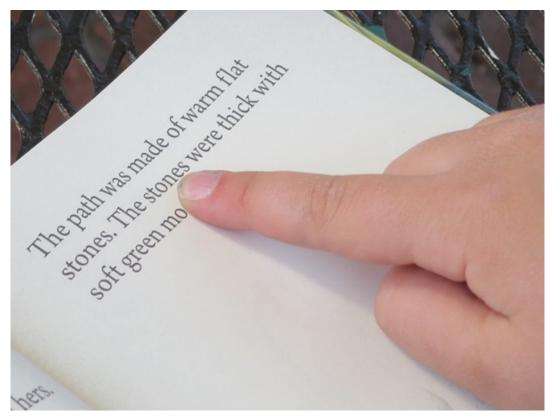
b. Read it looking for grammar, spelling, typos – see *Workbook* appendix for correct proofreader's marks.

c. A third read-through to make sure you caught everything.

Tip! Read through the text backwards – "read" each sentence starting at its end.

How to Proofread – old school

Proofreading is a contact sport!

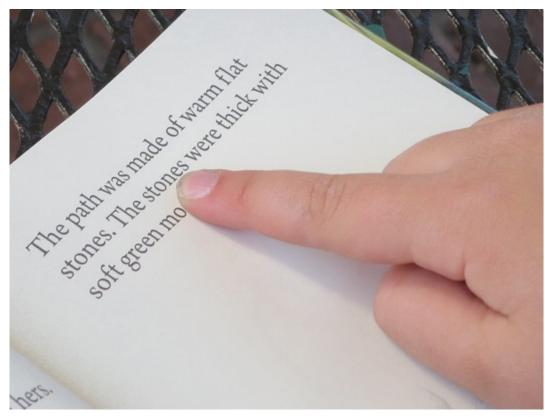


Follow along the printed text with a pen or your finger.

You can also read the text out loud.

How to Proofread – regardless of format

Proofreading is a contact sport!



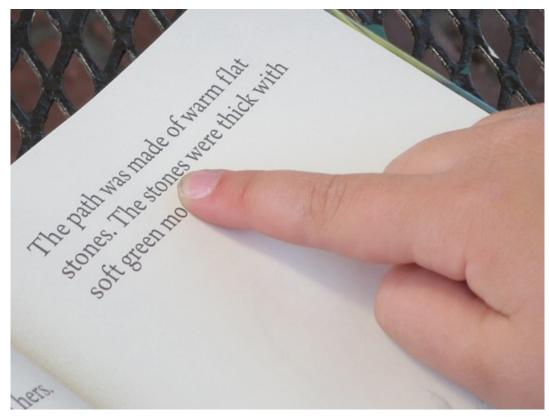
Seek out: Typos

Missing/ incorrect punctuation

Word choice that alters meaning of text

How to Proofread – regardless of format


Proofreading is a contact sport!



Seek out: Homophones pairs of words that sound the same, but have distinctly different meanings and different spellings cell/sell, for/four, sea/see

How to Proofread – regardless of format

Proofreading is a contact sport!



Seek out: Homophones pairs of words that sound the same, but have distinctly different meanings and different spellings cell/sell, for/four, sea/see

The Biggest Priority of an Editor

Ensure consistency within the document!!

Exercise 1

You will be given a paper document. Proofread it! You are encouraged to look out for inconsistencies within the document.